

This dashboard is part of a series of cross-national visualisations that demonstrates how the AGEE Framework can be applied to explore gender equality in and through education using cross-national indicators collected in global data sets. The indicators were chosen based on specific criteria developed for the AGEE cross-national dashboard, which were agreed on through a participatory peer review process. However, they remain open to revision as more data becomes available. Please see the <u>Technical Note</u> on the 2025 dashboard page for more information on indicator criteria, the review process, and how the AGEE graphs were generated.

# AGEE domains Bangladesh Bangladesh





# Appendix 1: AGEE domains indicators and specific values

AGEE Domain: Resources		
Indicator	Name of indicator	Value
GenFin	Gender finance tracking	100
PrimSan	Single sex sanitation primary	88
LowSecSan	Single sex sanitation lower secondary	97
WomTeachPrim	Gender balance of teachers, primary	69
WomTeachSec	Gender balance of teachers, secondary	55
WomTeachTert	Gender balance of teachers, tertiary	56
Average Resources		0
	AGEE Domain: Values	
cade	Conv against discrimination in education	75
cedaw	Conv on elimination of discrimination against women	71
csr	Sex ratio at birth	83
domvcon	Non-condonement of domestic violence	50
hrpp	Human rights institutions	100
ibr	International bill of rights	75
leggen	Presence of legal frameworks on gender equality	100
marr18	Laws on marriage under 18	0
shrc	Laws on provision of reproductive health care	30
wvsq30	Views on women's access to higher education	23
Average Values		3
	AGEE Domain: Opportunities	
ChildLab	GPI child labour	59
EdPreg	Legislation to protect pregnant girls' education	85
IntUse	GPI Internet use	49
MeanSch	GPI mean years of schooling (female)	41
Marr18Prev	Prevalence of marriage under 18	50
MeanSchGPI	GPI mean years of schooling	0
NineYrsEd	Legal guarantee 9 years schooling	97
SSD	Endorsement safe school declaration	77
StntGPI	GPI stunting	86
VAWPrev	Proportion of women and girls not subjected to partner violence in last 12 months	92
Average Opportunities		87
	AGEE Domain: Participation	
001000		
GPI GER Ter	GPI GER tertiary	71



GPI Com USec1	GPI completion upper secondary	30
GPI Com Prim1	GPI completion primary	46
GPI Com LSec1	GPI completion lower secondary	Nd*
BullSch2a	GPI experience of bullying	90
GPI TVET1	GPI Participation in TVET (15-24)	Nd*
GPI Grad Ter1	GPI tertiary graduation	95
Rep1	GPI repetition lower secondary	56
Average Participation		34
	AGEE Domain: Knowledge	
GPI Lit	GPI literacy 15+	64
HTS	GPI harmonised test scores	21
WomTr	GPI participation rate of youth and adults in formal education and training	7
STEM	GPI STEM graduates	29
Average Knowledge		46
	AGEE Domain: Outcomes	
infdec	Proportion of women making informed decisions relating to sexual and reproductive health	63,8
wminst	Proportion of parliamentary seats held by women	20,9
unpaidwk	GPI time spent on unpaid domestic and care work	7,4
medinc	GPI employed in poverty	28,5
lfpr	GPI labour force participation rate	46,2
Average Outcomes		33,4

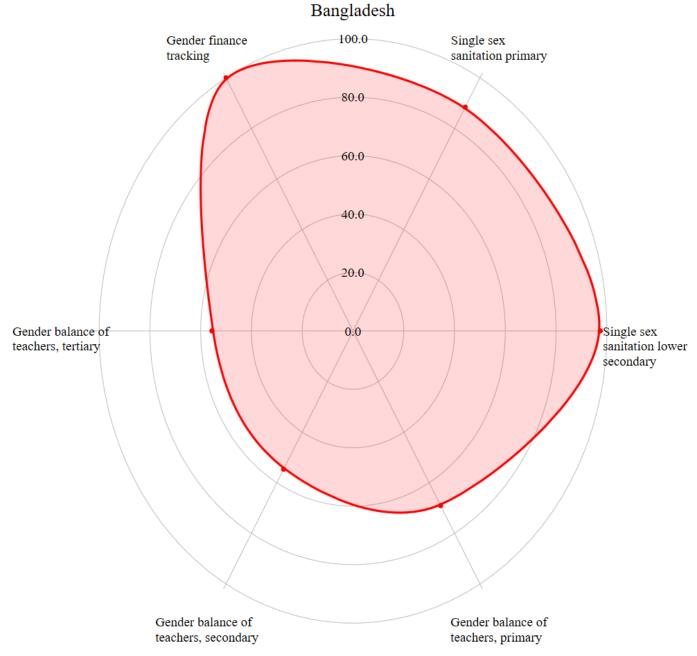
\*'Nd' indicates no data is available for this indicator in the cross-national datasets used to compile the spotlight countries. This appendix shows the full list of AGEE indicators for each domain and therefore notes when no data is available; however the indicators with missing data have been omitted from the graphs in the main section of the brief. For the 'domain graph' at the start of this brief, we will produce an average value for a domain if a country is missing data for up to two indicators, but we will not calculate an average if more than two indicators are missing. It is envisaged that more data will become available for most indicators as the SDGs move forwards. In future, it may be possible to impute data for these gaps from other sources at the national level. For further discussion of how the data was compiled for the spotlight briefs, please see the technical note (Technical-notes-to-accompany-the-AGEE-SpotlightBriefs.3.pdf).<sup>1</sup>

\_

<sup>&</sup>lt;sup>1</sup> This work was supported by the Global Partnership for Education Knowledge and Innovation Exchange, a joint endeavor with the International Development Research Centre, Canada and a UCL QR PSF (policy support funding) grant.

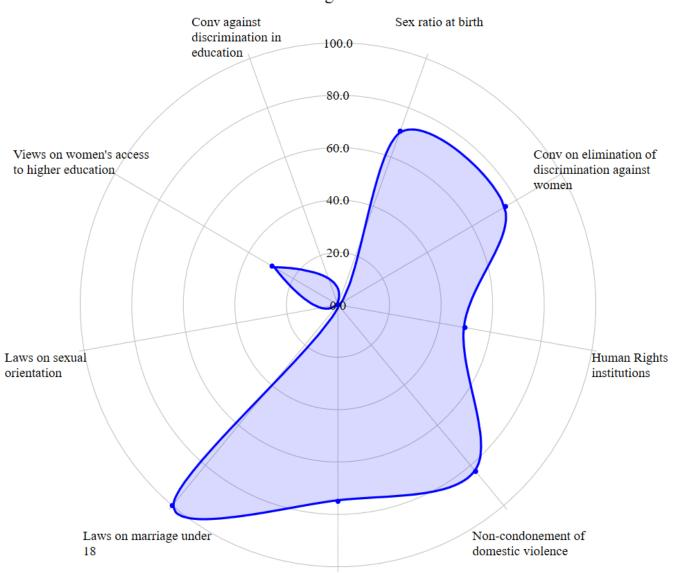


Domain 1: Resources for Gender Equality in Education





Domain 2: Values for Gender Equality in Education
Bangladesh

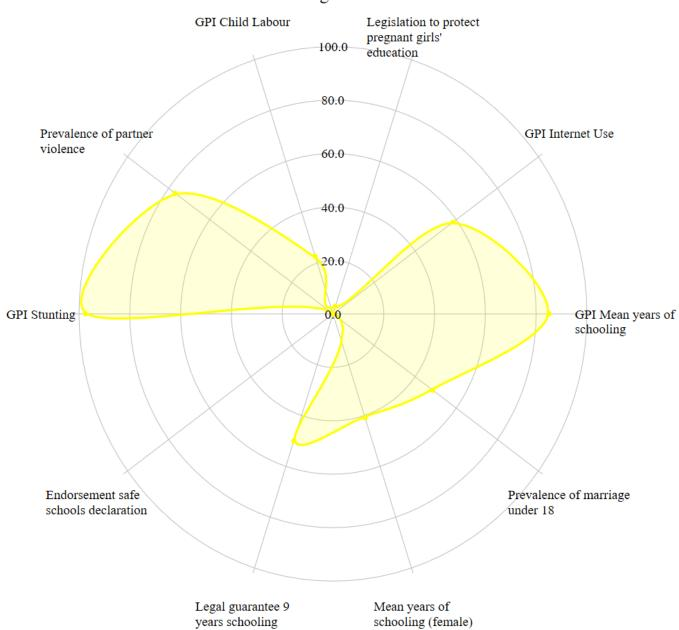


Presence of legal frameworks on gender equality



Domain 3: Opportunities for Gender Equality in Education

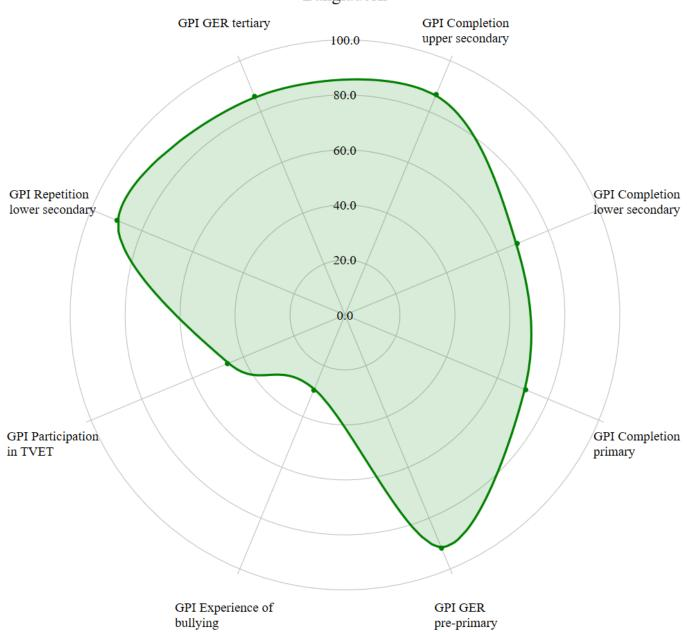
Bangladesh





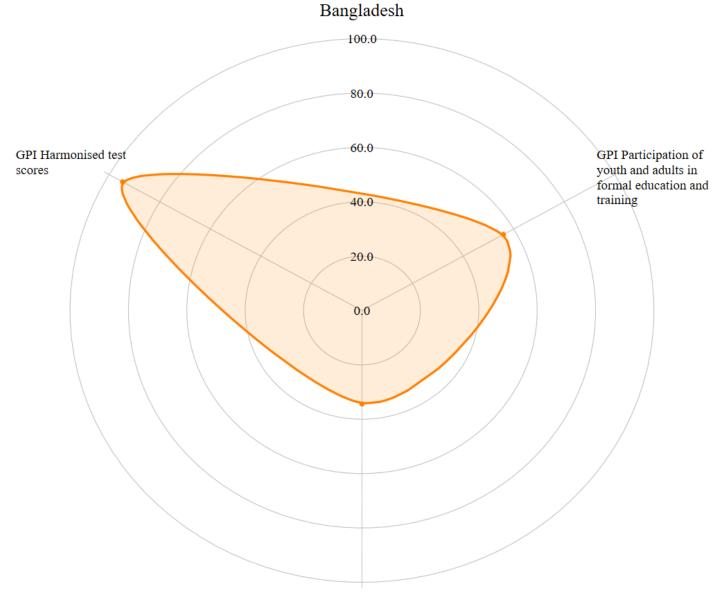
Domain 4: Gender Equality in Participation in Education

Bangladesh





Domain 5: Gender Equality in Knowledge

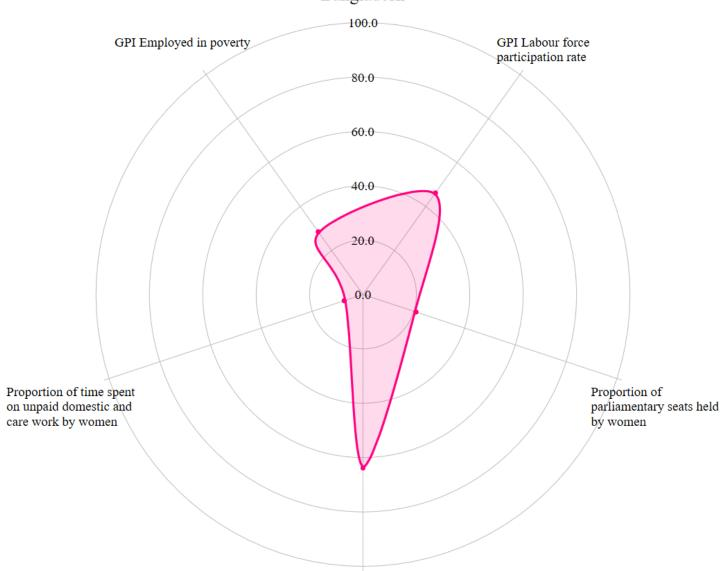


GPI of STEM graduates



Domain 6: Outcomes of Gender Equality in Education

Bangladesh



Proportion of women who make informed decisions relating to sexual and