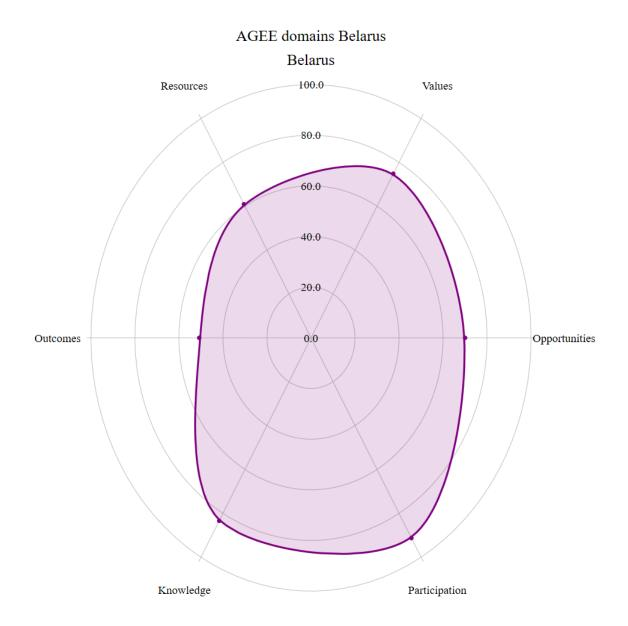


This dashboard is part of a series of cross-national visualisations that demonstrates how the AGEE Framework can be applied to explore gender equality in and through education using cross-national indicators collected in global data sets. The indicators were chosen based on specific criteria developed for the AGEE cross-national dashboard, which were agreed on through a participatory peer review process. However, they remain open to revision as more data becomes available. Please see the <u>Technical Note</u> on the 2025 dashboard page for more information on indicator criteria, the review process, and how the AGEE graphs were generated.





Appendix 1: AGEE domains indicators and specific values

	AGEE Domain: Resources	
Indicator	Name of indicator	Value
GenFin	Gender finance tracking	50
PrimSan	Single sex sanitation primary	100
LowSecSan	Single sex sanitation lower secondary	100
WomTeachPrim	Gender balance of teachers, primary	1
WomTeachSec	Gender balance of teachers, secondary	39
WomTeachTert	Gender balance of teachers, tertiary	76
Average Resources		100
	AGEE Domain: Values	1.00
cade	Conv against discrimination in education	100
cedaw	Conv on elimination of discrimination against women	66
csr	Sex ratio at birth	Nd*
domvcon	Non-condonement of domestic violence	0
hrpp	Human rights institutions	100
ibr	International bill of rights	50
leggen	Presence of legal frameworks on gender equality	100
marr18	Laws on marriage under 18	100
shrc	Laws on provision of reproductive health care	66
wvsq30	Views on women's access to higher education	58
Average Values		100
	AGEE Domain: Opportunities	
ChildLab	GPI child labour	97
EdPreg	Legislation to protect pregnant girls' education	0
IntUse	GPI Internet use	95
MeanSch	GPI mean years of schooling (female)	86
Marr18Prev	Prevalence of marriage under 18	100
MeanSchGPI	GPI mean years of schooling	0
NineYrsEd	Legal guarantee 9 years schooling	Nd*
SSD	Endorsement safe school declaration	94
StntGPI	GPI stunting	88
VAWPrev	Proportion of women and girls not subjected to partner violence in last 12 months	88
Average Opportunities		97
	AGEE Domain: Participation	
GPI GER Ter	GPI GER tertiary	Nd*
GPI GER PreP1	GPI GER pre-primary	98



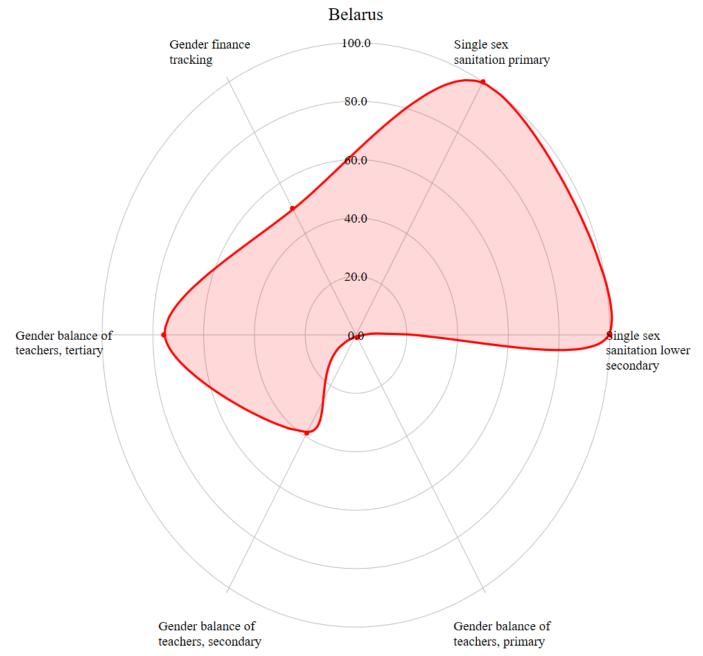
a. c zczo Bolai ac		
GPI Com USec1	GPI completion upper secondary	85
GPI Com Prim1	GPI completion primary	83
GPI Com LSec1	GPI completion lower secondary	93
BullSch2a	GPI experience of bullying	97
GPI TVET1	GPI Participation in TVET (15-24)	Nd*
GPI Grad Ter1	GPI tertiary graduation	94
Rep1	GPI repetition lower secondary	85
Average Participation		71
	AGEE Domain: Knowledge	
GPI Lit	GPI literacy 15+	Nd*
HTS	GPI harmonised test scores	40
WomTr	GPI participation rate of youth and adults in formal education and training	Nd*
STEM	GPI STEM graduates	30
Average Knowledge		83
	AGEE Domain: Outcomes	
infdec	Proportion of women making informed decisions relating to sexual and reproductive health	Nd*
wminst	Proportion of parliamentary seats held by women	40,0
unpaidwk	GPI time spent on unpaid domestic and care work	Nd*
medinc	GPI employed in poverty	29,5
lfpr	GPI labour force participation rate	82,8
Average Outcomes		50,8

\*'Nd' indicates no data is available for this indicator in the cross-national datasets used to compile the spotlight countries. This appendix shows the full list of AGEE indicators for each domain and therefore notes when no data is available; however the indicators with missing data have been omitted from the graphs in the main section of the brief. For the 'domain graph' at the start of this brief, we will produce an average value for a domain if a country is missing data for up to two indicators, but we will not calculate an average if more than two indicators are missing. It is envisaged that more data will become available for most indicators as the SDGs move forwards. In future, it may be possible to impute data for these gaps from other sources at the national level. For further discussion of how the data was compiled for the spotlight briefs, please see the technical note (<u>Technical-notes-to-accompany-the-AGEE-SpotlightBriefs.3.pdf</u>).<sup>1</sup>

<sup>&</sup>lt;sup>1</sup> This work was supported by the Global Partnership for Education Knowledge and Innovation Exchange, a joint endeavor with the International Development Research Centre, Canada and a UCL QR PSF (policy support funding) grant.

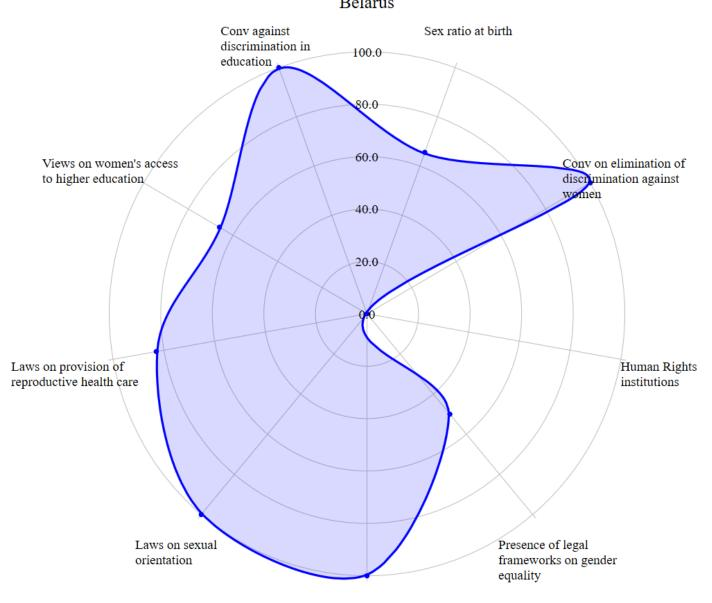


Domain 1: Resources for Gender Equality in Education





Domain 2: Values for Gender Equality in Education Belarus

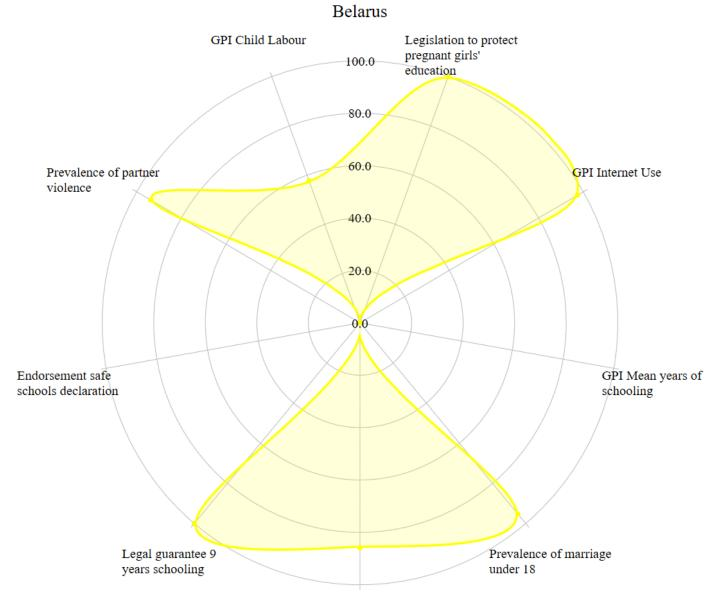


Laws on marriage under

18



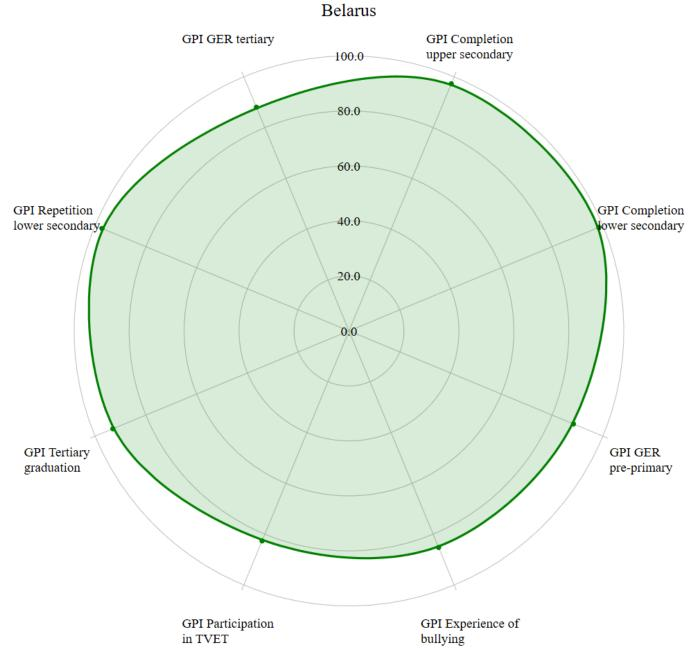
Domain 3: Opportunities for Gender Equality in Education



Mean years of schooling (female)

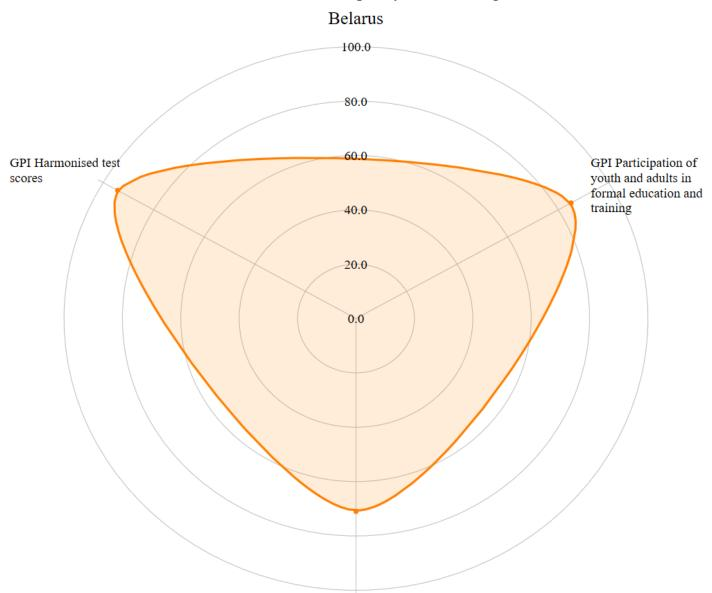


Domain 4: Gender Equality in Participation in Education





Domain 5: Gender Equality in Knowledge



GPI of STEM graduates



Domain 6: Outcomes of Gender Equality in Education

# Belarus 100.0 80.0 60.0 GPI Employed in poverty GPI Labour force participation rate 40.0 20.0 0.0

Proportion of parliamentary seats held by women