

This dashboard is part of a series of cross-national visualisations that demonstrates how the AGEE Framework can be applied to explore gender equality in and through education using cross-national indicators collected in global data sets. The indicators were chosen based on specific criteria developed for the AGEE cross-national dashboard, which were agreed on through a participatory peer review process. However, they remain open to revision as more data becomes available. Please see the <u>Technical Note</u> on the 2025 dashboard page for more information on indicator criteria, the review process, and how the AGEE graphs were generated.

AGEE domains Cameroon

Cameroon 100.0 Resources Values 80.0 60.0 40.0 20.0 Opportunities Outcomes 0.0 Knowledge Participation



Appendix 1: AGEE domains indicators and specific values

	AGEE Domain: Resources	
Indicator	Name of indicator	Value
GenFin	Gender finance tracking	50,0
PrimSan	Single sex sanitation primary	38,5
LowSecSan	Single sex sanitation lower secondary	58,6
WomTeachPrim	Gender balance of teachers, primary	83,4
WomTeachSec	Gender balance of teachers, secondary	81,8
WomTeachTert	Gender balance of teachers, tertiary	45,6
Average Resources		59,7
	AGEE Domain: Values	,
cade	Conv against discrimination in education	0,0
cedaw	Conv on elimination of discrimination against women	100,0
csr	Sex ratio at birth	88,9
domvcon	Non-condonement of domestic violence	72,0
hrpp	Human rights institutions	100,0
ibr	International bill of rights	100,0
leggen	Presence of legal frameworks on gender equality	50,0
marr18	Laws on marriage under 18	0,0
shrc	Laws on provision of reproductive health care	Nd*
wvsq30	Views on women's access to higher education	Nd*
Average Values		48,2
	AGEE Domain: Opportunities	
ChildLab	GPI child labour	67,8
EdPreg	Legislation to protect pregnant girls' education	3,0
IntUse	GPI Internet use	55,3
MeanSch	GPI mean years of schooling (female)	73,9
Marr18Prev	Prevalence of marriage under 18	70,2
MeanSchGPI	GPI mean years of schooling	35,3
NineYrsEd	Legal guarantee 9 years schooling	50,0
SSD	Endorsement safe school declaration	100,0
StntGPI	GPI stunting	85,3
VAWPrev	Proportion of women and girls not subjected to partner violence in last 12 months	78,0
Average Opportunities		61,9
	AGEE Domain: Participation	
GPI GER Ter	GPI GER tertiary	83,0
GPI GER PreP1	GPI GER pre-primary	93,3



GPI Com USec1	GPI completion upper secondary	79,0
GPI Com Prim1	GPI completion primary	95,4
GPI Com LSec1	GPI completion lower secondary	64,4
BullSch2a	GPI experience of bullying	Nd*
GPI TVET1	GPI Participation in TVET (15-24)	61,1
GPI Grad Ter1	GPI tertiary graduation	Nd*
Rep1	GPI repetition lower secondary	82,8
Average Participation		79,8
	AGEE Domain: Knowledge	
GPI Lit	GPI literacy 15+	87,7
HTS	GPI harmonised test scores	87,4
WomTr	GPI participation rate of youth and adults in formal education and training	55,9
STEM	GPI STEM graduates	66,1
Average Knowledge		74,3
	AGEE Domain: Outcomes	
infdec	Proportion of women making informed decisions relating to sexual and reproductive health	34,8
wminst	Proportion of parliamentary seats held by women	33,9
unpaidwk	GPI time spent on unpaid domestic and care work	3,5
medinc	GPI employed in poverty	48,1
lfpr	GPI labour force participation rate	87,7
Average Outcomes		41,6

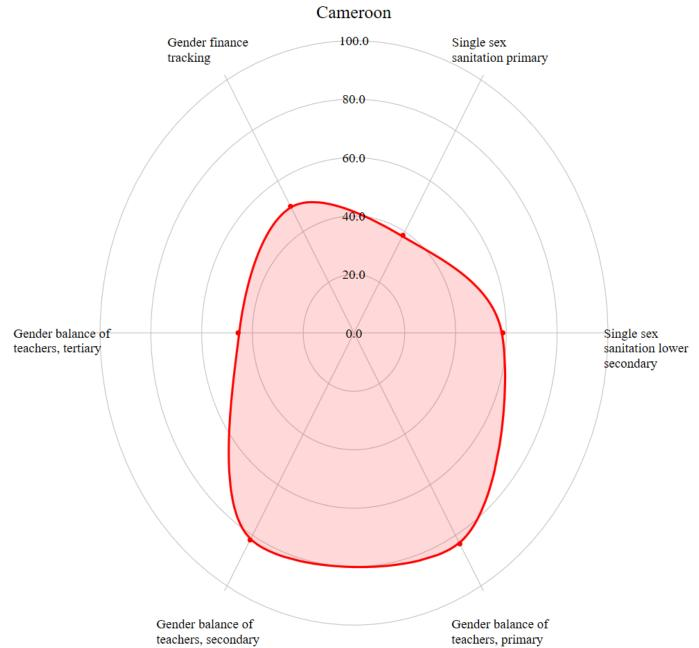
*'Nd' indicates no data is available for this indicator in the cross-national datasets used to compile the spotlight countries. This appendix shows the full list of AGEE indicators for each domain and therefore notes when no data is available; however the indicators with missing data have been omitted from the graphs in the main section of the brief. For the 'domain graph' at the start of this brief, we will produce an average value for a domain if a country is missing data for up to two indicators, but we will not calculate an average if more than two indicators are missing. It is envisaged that more data will become available for most indicators as the SDGs move forwards. In future, it may be possible to impute data for these gaps from other sources at the national level. For further discussion of how the data was compiled for the spotlight briefs, please see the technical note (Technical-notes-to-accompany-the-AGEE-SpotlightBriefs.3.pdf).¹

_

¹ This work was supported by the Global Partnership for Education Knowledge and Innovation Exchange, a joint endeavor with the International Development Research Centre, Canada and a UCL QR PSF (policy support funding) grant.

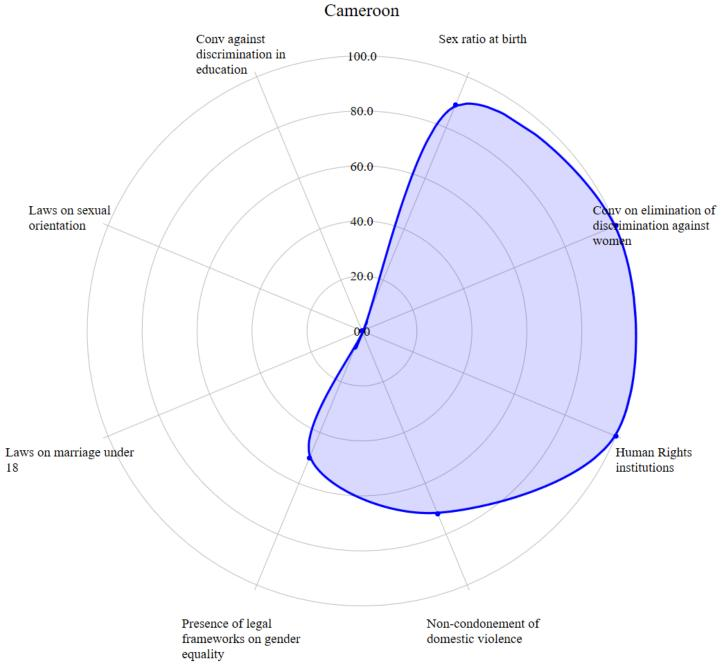


Domain 1: Resources for Gender Equality in Education



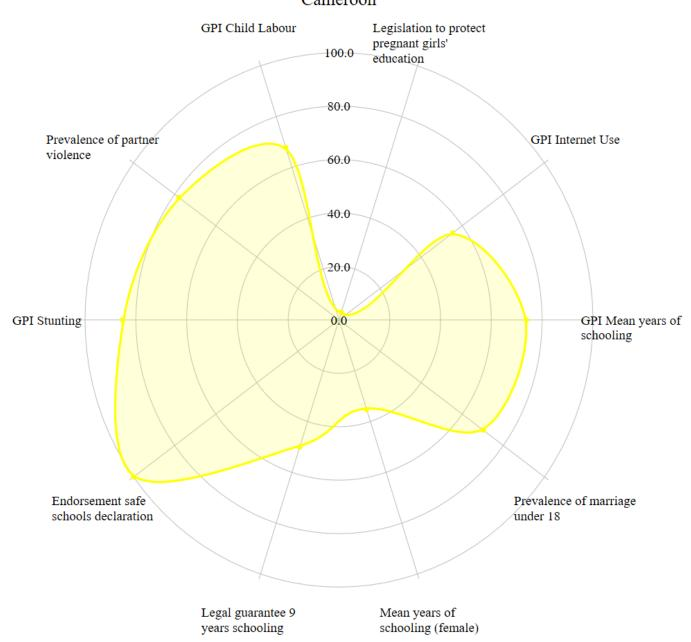


Domain 2: Values for Gender Equality in Education



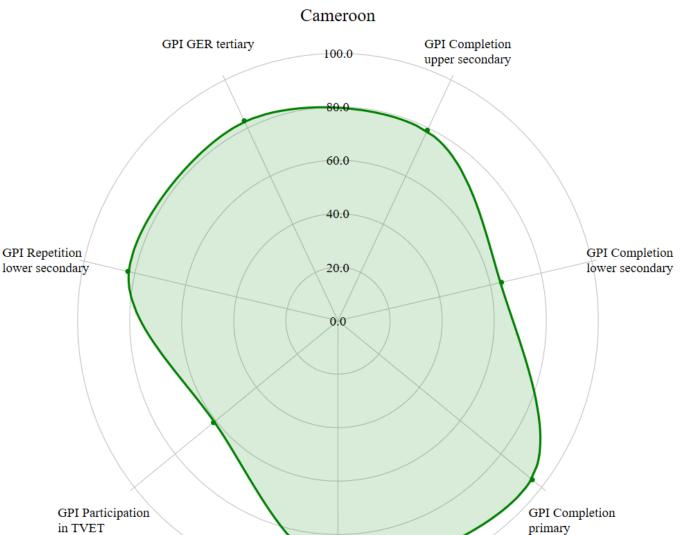


Domain 3: Opportunities for Gender Equality in Education Cameroon





Domain 4: Gender Equality in Participation in Education



GPI GER pre-primary

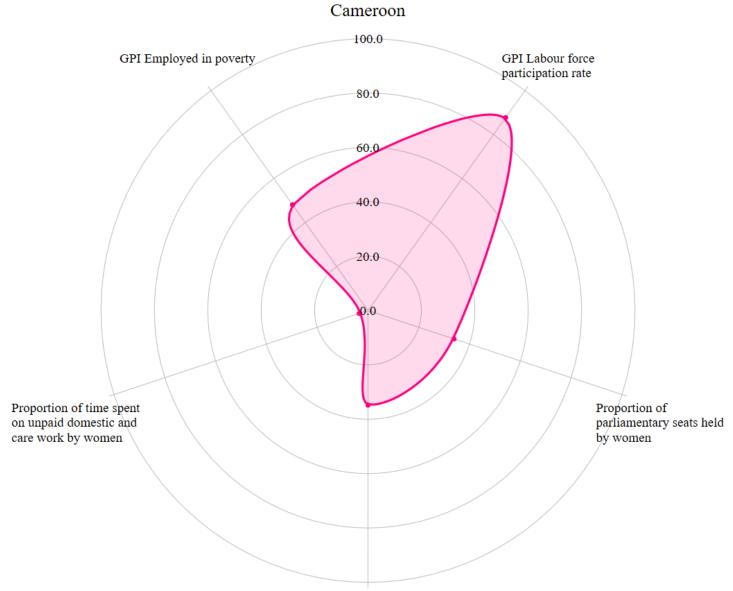


Domain 5: Gender Equality in Knowledge

Cameroon 100.0 GPI Literacy 15+ GPI Harmonised test 80.0 scores 60.0 40.0 20.0 0.0 GPI of STEM graduates GPI Participation of youth and adults in formal education and training



Domain 6: Outcomes of Gender Equality in Education



Proportion of women who make informed decisions relating to sexual and