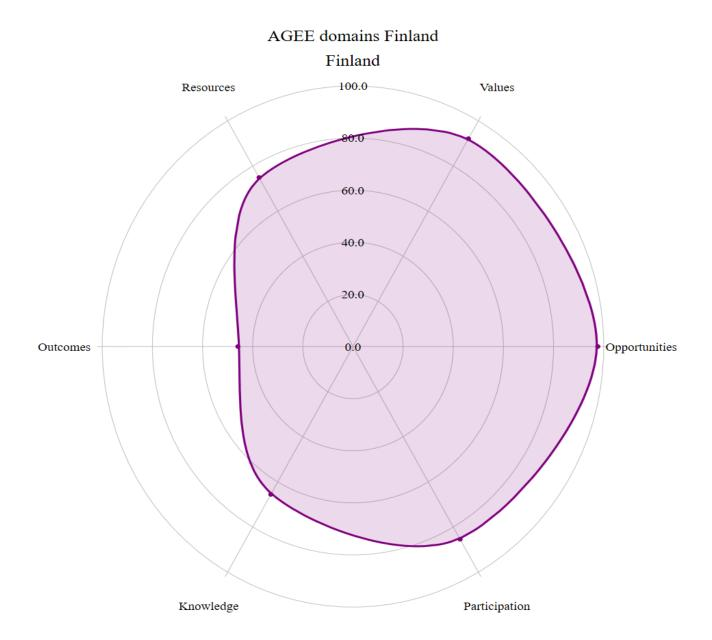


This dashboard is part of a series of cross-national visualisations that demonstrates how the AGEE Framework can be applied to explore gender equality in and through education using cross-national indicators collected in global data sets. The indicators were chosen based on specific criteria developed for the AGEE cross-national dashboard, which were agreed on through a participatory peer review process. However, they remain open to revision as more data becomes available. Please see the Technical Note on the 2025 dashboard page for more information on indicator criteria, the review process, and how the AGEE graphs were generated.





Appendix 1: AGEE domains indicators and specific values

	AGEE Domain: Resources	
Indicator	Name of indicator	Value
GenFin	Gender finance tracking	50,0
PrimSan	Single sex sanitation primary	100,0
LowSecSan	Single sex sanitation lower secondary	100,0
WomTeachPrim	Gender balance of teachers, primary	40,3
WomTeachSec	Gender balance of teachers, secondary	64,6
WomTeachTert	Gender balance of teachers, tertiary	94,5
Average Resources		74,9
	AGEE Domain: Values	,
cade	Conv against discrimination in education	100,0
cedaw	Conv on elimination of discrimination against women	100,0
csr	Sex ratio at birth	72,0
domvcon	Non-condonement of domestic violence	86,8
hrpp	Human rights institutions	100,0
ibr	International bill of rights	100,0
leggen	Presence of legal frameworks on gender equality	70,0
marr18	Laws on marriage under 18	100,0
shrc	Laws on provision of reproductive health care	98,0
wvsq30	Views on women's access to higher education	79,5
Average Values		92,1
	AGEE Domain: Opportunities	
ChildLab	GPI child labour	Nd*
EdPreg	Legislation to protect pregnant girls' education	100,0
IntUse	GPI Internet use	99,3
MeanSch	GPI mean years of schooling (female)	97,1
Marr18Prev	Prevalence of marriage under 18	99,9
MeanSchGPI	GPI mean years of schooling	92,8
NineYrsEd	Legal guarantee 9 years schooling	100,0
SSD	Endorsement safe school declaration	100,0
StntGPI	GPI stunting	Nd*
VAWPrev	Proportion of women and girls not subjected to partner violence in last 12 months	91,9
Average Opportunities		97,6
	AGEE Domain: Participation	
GPI GER Ter	GPI GER tertiary	77,9
GPI GER PreP1	GPI GER pre-primary	98,2



GPI Com USec1	GPI completion upper secondary	98,4
GPI Com Prim1	GPI completion primary	99,2
GPI Com LSec1	GPI completion lower secondary	98,3
BullSch2a	GPI experience of bullying	60,5
GPI TVET1	GPI Participation in TVET (15-24)	77,5
GPI Grad Ter1	GPI tertiary graduation	59,7
Rep1	GPI repetition lower secondary	98,9
Average Participation		85,4
	AGEE Domain: Knowledge	
GPI Lit	GPI literacy 15+	Nd*
HTS	GPI harmonised test scores	64,7
WomTr	GPI participation rate of youth and adults in formal education and training	62,2
STEM	GPI STEM graduates	69,7
Average Knowledge		65,5
	AGEE Domain: Outcomes	
infdec	Proportion of women making informed decisions relating to sexual and reproductive health	Nd*
wminst	Proportion of parliamentary seats held by women	45,5
unpaidwk	GPI time spent on unpaid domestic and care work	1,4
medinc	GPI employed in poverty	Nd*
lfpr	GPI labour force participation rate	90,8
Average Outcomes		45,9

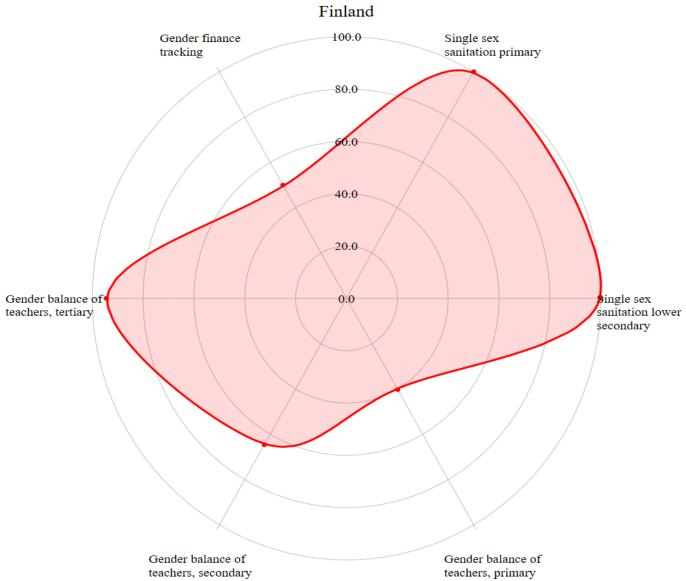
*'Nd' indicates no data is available for this indicator in the cross-national datasets used to compile the spotlight countries. This appendix shows the full list of AGEE indicators for each domain and therefore notes when no data is available; however the indicators with missing data have been omitted from the graphs in the main section of the brief. For the 'domain graph' at the start of this brief, we will produce an average value for a domain if a country is missing data for up to two indicators, but we will not calculate an average if more than two indicators are missing. It is envisaged that more data will become available for most indicators as the SDGs move forwards. In future, it may be possible to impute data for these gaps from other sources at the national level. For further discussion of how the data was compiled for the spotlight briefs, please see the technical note (Technical-notes-to-accompany-the-AGEE-SpotlightBriefs.3.pdf).¹

_

¹ This work was supported by the Global Partnership for Education Knowledge and Innovation Exchange, a joint endeavor with the International Development Research Centre, Canada and a UCL QR PSF (policy support funding) grant.

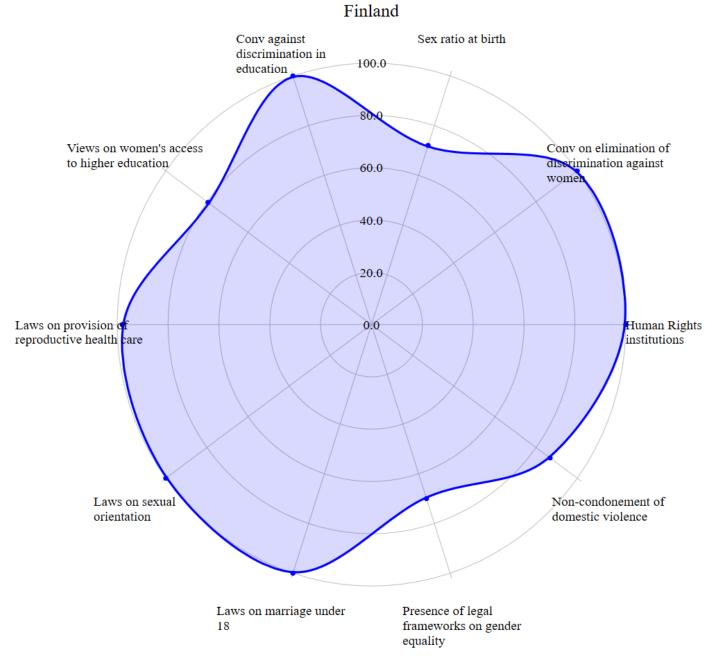


Domain 1: Resources for Gender Equality in Education



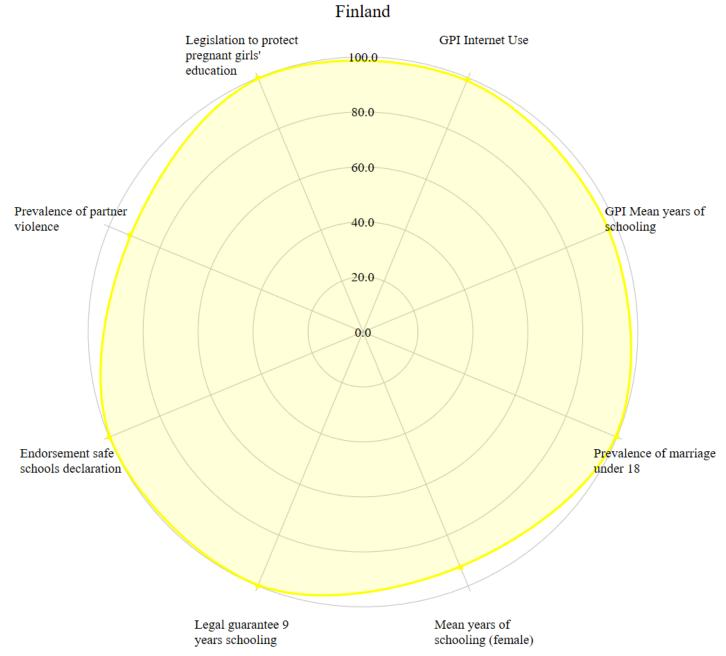


Domain 2: Values for Gender Equality in Education





Domain 3: Opportunities for Gender Equality in Education





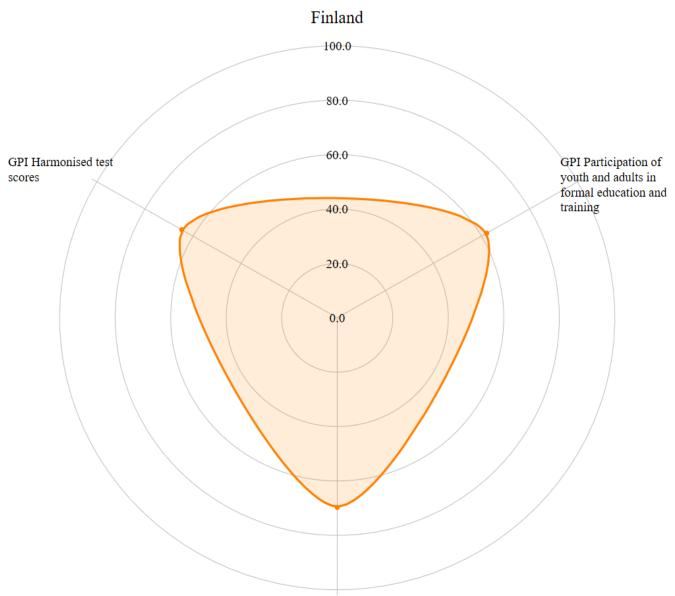
Domain 4: Gender Equality in Participation in Education



GPI Experience of bullying



Domain 5: Gender Equality in Knowledge



GPI of STEM graduates



Domain 6: Outcomes of Gender Equality in Education



Proportion of time spent on unpaid domestic and care work by women