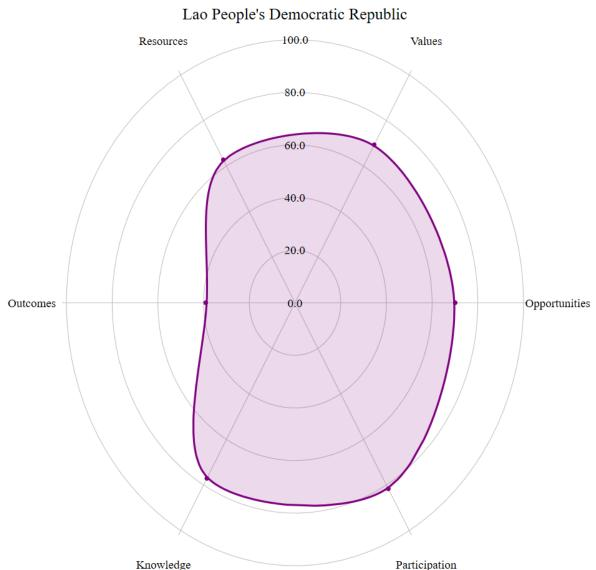


This dashboard is part of a series of cross-national visualisations that demonstrates how the AGEE Framework can be applied to explore gender equality in and through education using cross-national indicators collected in global data sets. The indicators were chosen based on specific criteria developed for the AGEE cross-national dashboard, which were agreed on through a participatory peer review process. However, they remain open to revision as more data becomes available. Please see the Technical Note on the 2025 dashboard page for more information on indicator criteria, the review process, and how the AGEE graphs were generated.



AGEE domains Lao People's Democratic Republic



March 2025 Lao People's Democratic Republic AGEE Cross-national Dashboard Appendix 1: AGEE domains indicators and specific values

	AGEE Domain: Resources	
Indicator	Name of indicator	Value
GenFin	Gender finance tracking	100,
PrimSan	Single sex sanitation primary	Nd*
LowSecSan	Single sex sanitation lower secondary	Nd*
WomTeachPrim	Gender balance of teachers, primary	42,0
WomTeachSec	Gender balance of teachers, secondary	84,8
WomTeachTert	Gender balance of teachers, tertiary	56,0
Average Resources		70,7
	AGEE Domain: Values	
cade	Conv against discrimination in education	100,
cedaw	Conv on elimination of discrimination against women	100,
csr	Sex ratio at birth	72,4
domvcon	Non-condonement of domestic violence	37,0
hrpp	Human rights institutions	100,
ibr	International bill of rights	100,
leggen	Presence of legal frameworks on gender equality	54,5
marr18	Laws on marriage under 18	100,
shrc	Laws on provision of reproductive health care	56,0
wvsq30	Views on women's access to higher education	49,3
Average Values		76,4
	AGEE Domain: Opportunities	
ChildLab	GPI child labour	0,0
EdPreg	Legislation to protect pregnant girls' education	100,
IntUse	GPI Internet use	89,6
MeanSch	GPI mean years of schooling (female)	89,1
Marr18Prev	Prevalence of marriage under 18	90,3
MeanSchGPI	GPI mean years of schooling	67,0
NineYrsEd	Legal guarantee 9 years schooling	100,
SSD	Endorsement safe school declaration	100,



StntGPI	GPI stunting	84,4
VAWPrev	Proportion of women and girls not subjected to partner violence in last 12 months	86,5
Average Opportunitie		80,7
	AGEE Domain: Participation	
GPI GER Ter	GPI GER tertiary	66,4
GPI GER PreP1	GPI GER pre-primary	77,6
GPI Com USec1	GPI completion upper secondary	76,7
GPI Com Prim1	GPI completion primary	98,0
GPI Com LSec1	GPI completion lower secondary	95,3
BullSch2a	GPI experience of bullying	Nd*
GPI TVET1	GPI Participation in TVET (15-24)	99,6
GPI Grad Ter1	GPI tertiary graduation	Nd*
Rep1	GPI repetition lower secondary	79,3
Average Participation		84,7
	AGEE Domain: Knowledge	
GPI Lit	GPI literacy 15+	Nd*
HTS	GPI harmonised test scores	52,8
WomTr	GPI participation rate of youth and adults in formal education and training	74,8
STEM	GPI STEM graduates	47,0
Average Knowledge		58,2
	AGEE Domain: Outcomes	
infdec	Proportion of women making informed decisions relating to sexual and reproductive health	58,2
wminst	Proportion of parliamentary seats held by women	12,3
unpaidwk	GPI time spent on unpaid domestic and care work	Nd*
medinc	GPI employed in poverty	19,4
lfpr	GPI labour force participation rate	22,4
Average Outcomes		28,1

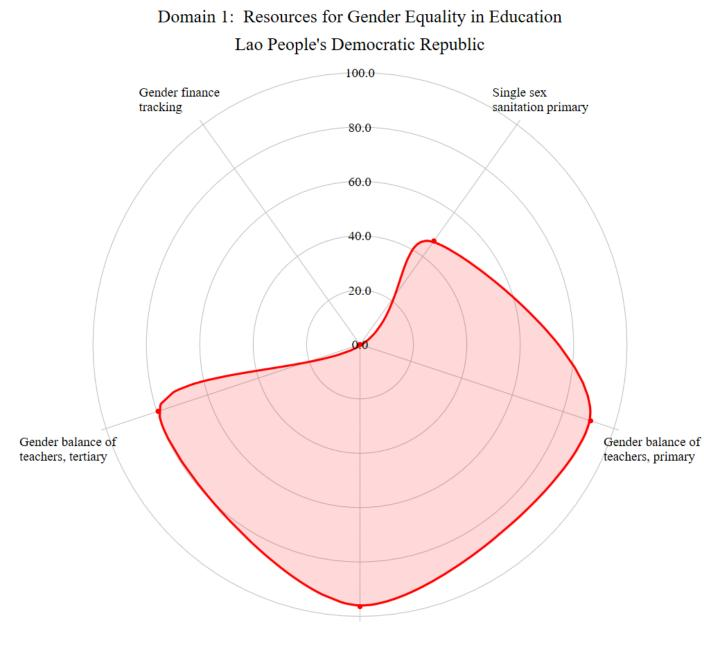
*'Nd' indicates no data is available for this indicator in the cross-national datasets used to compile the spotlight countries. This appendix shows the full list of AGEE indicators for each domain and therefore notes when no data is available; however the indicators with missing data have been omitted from the graphs in the main section of the brief. For the 'domain graph' at the start of this brief, we will produce an average value for a domain if a country is missing data for up to two indicators, but we will not calculate an average if more



than two indicators are missing. It is envisaged that more data will become available for most indicators as the SDGs move forwards. In future, it may be possible to impute data for these gaps from other sources at the national level. For further discussion of how the data was compiled for the spotlight briefs, please see the technical note (<u>Technical-notes-to-accompany-the-AGEE-SpotlightBriefs.3.pdf</u>).¹

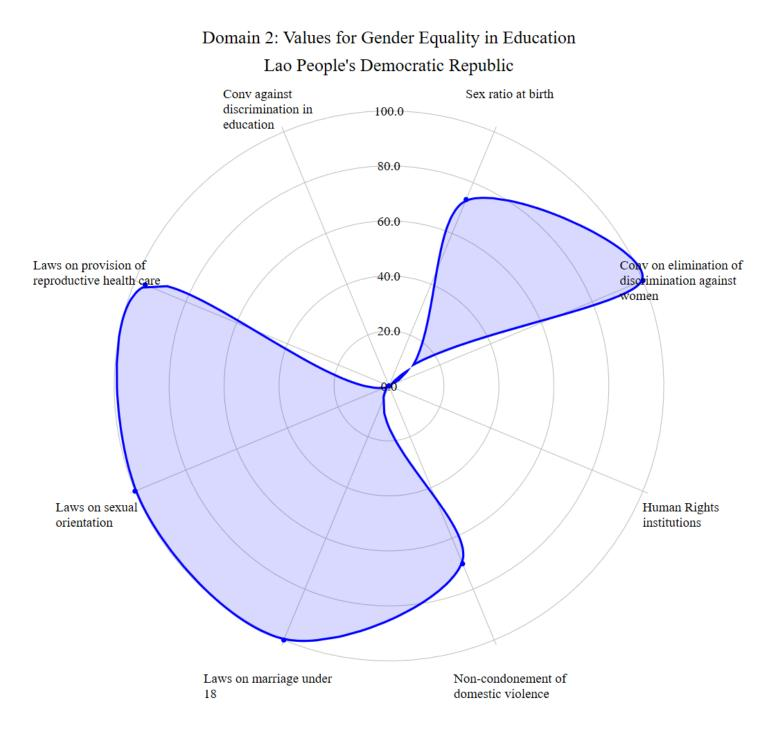
¹ This work was supported by the Global Partnership for Education Knowledge and Innovation Exchange, a joint endeavor with the International Development Research Centre, Canada and a UCL QR PSF (policy support funding) grant.



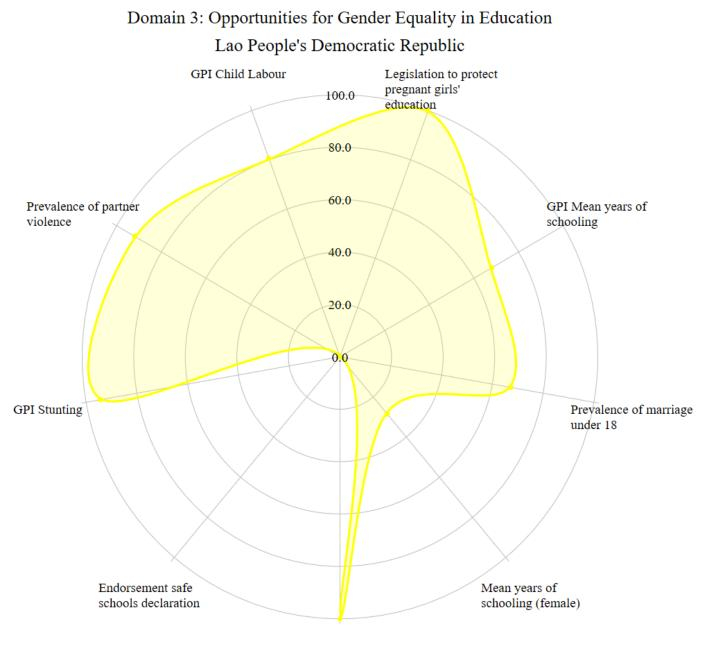


Gender balance of teachers, secondary









Legal guarantee 9 years schooling



