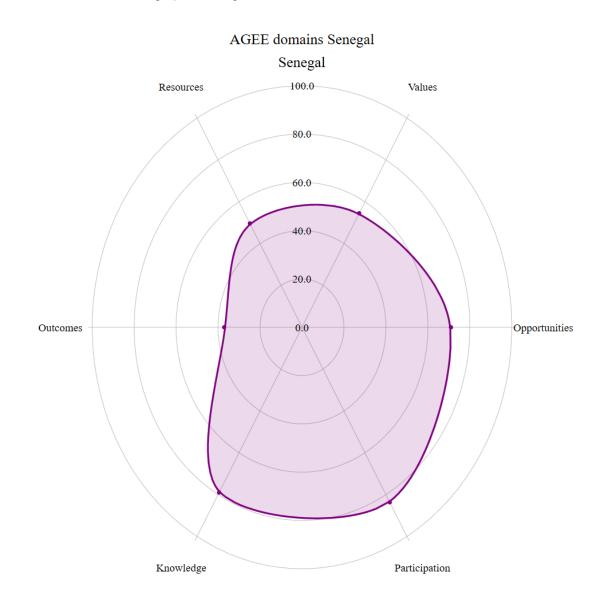


This dashboard is part of a series of cross-national visualisations that demonstrates how the AGEE Framework can be applied to explore gender equality in and through education using cross-national indicators collected in global data sets. The indicators were chosen based on specific criteria developed for the AGEE cross-national dashboard, which were agreed on through a participatory peer review process. However, they remain open to revision as more data becomes available. Please see the <u>Technical Note</u> on the 2025 dashboard page for more information on indicator criteria, the review process, and how the AGEE graphs were generated.





Appendix 1: AGEE domains indicators and specific values

	AGEE Domain: Resources	
Indicator	Name of indicator	Value
GenFin	Gender finance tracking	50,0
PrimSan	Single sex sanitation primary	63,4
LowSecSan	Single sex sanitation lower secondary	Nd*
WomTeachPrim	Gender balance of teachers, primary	66,9
WomTeachSec	Gender balance of teachers, secondary	36,5
WomTeachTert	Gender balance of teachers, tertiary	31,5
Average Resources		49,7
	AGEE Domain: Values	
cade	Conv against discrimination in education	100,0
cedaw	Conv on elimination of discrimination against women	100,0
csr	Sex ratio at birth	61,1
domvcon	Non-condonement of domestic violence	58,0
hrpp	Human rights institutions	50,0
ibr	International bill of rights	100,0
leggen	Presence of legal frameworks on gender equality	Nd*
marr18	Laws on marriage under 18	0,0
shrc	Laws on provision of reproductive health care	75,0
wvsq30	Views on women's access to higher education	Nd*
Average Values		54,5
	AGEE Domain: Opportunities	
ChildLab	GPI child labour	21,7
EdPreg	Legislation to protect pregnant girls' education	100,0
IntUse	GPI Internet use	Nd*
MeanSch	GPI mean years of schooling (female)	60,9
Marr18Prev	Prevalence of marriage under 18	69,5
MeanSchGPI	GPI mean years of schooling	10,5
NineYrsEd	Legal guarantee 9 years schooling	100,0
SSD	Endorsement safe school declaration	100,0
StntGPI	GPI stunting	88,9
VAWPrev	Proportion of women and girls not subjected to partner violence in last 12 months	87,6
Average Opportunities		71,0
	AGEE Domain: Participation	
GPI GER Ter	GPI GER tertiary	96,2
GPI GER PreP1	GPI GER pre-primary	64,8

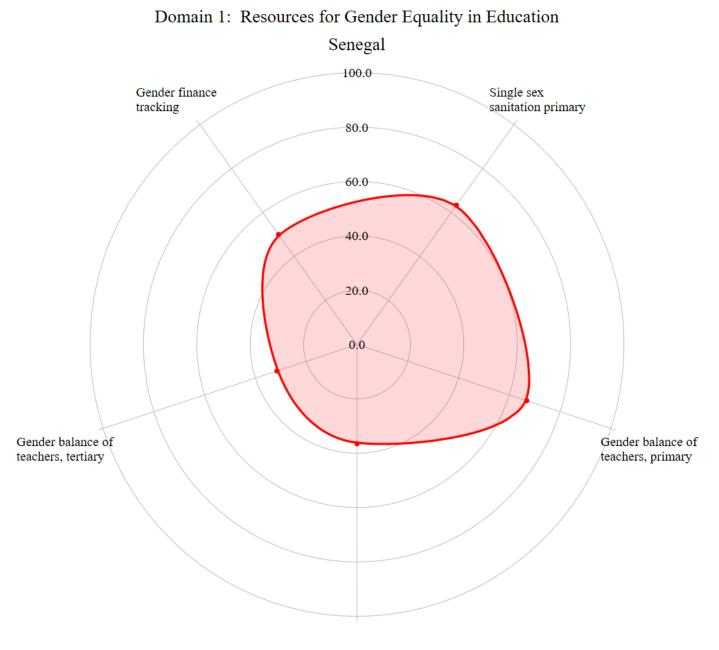


alon Lolo oonogan		
GPI Com USec1	GPI completion upper secondary	84,3
GPI Com Prim1	GPI completion primary	73,5
GPI Com LSec1	GPI completion lower secondary	80,0
BullSch2a	GPI experience of bullying	Nd*
GPI TVET1	GPI Participation in TVET (15-24)	95,1
GPI Grad Ter1	GPI tertiary graduation	Nd*
Rep1	GPI repetition lower secondary	92,0
Average Participation		83,7
	AGEE Domain: Knowledge	1
GPI Lit	GPI literacy 15+	68,2
HTS	GPI harmonised test scores	85,9
WomTr	GPI participation rate of youth and adults in formal education and training	83,0
STEM	GPI STEM graduates	Nd*
Average Knowledge		79,0
	AGEE Domain: Outcomes	1
infdec	Proportion of women making informed decisions relating to sexual and reproductive health	5,8
wminst	Proportion of parliamentary seats held by women	46,1
unpaidwk	GPI time spent on unpaid domestic and care work	Nd*
medinc	GPI employed in poverty	37,7
lfpr	GPI labour force participation rate	58,8
Average Outcomes		37,1

*'Nd' indicates no data is available for this indicator in the cross-national datasets used to compile the spotlight countries. This appendix shows the full list of AGEE indicators for each domain and therefore notes when no data is available; however the indicators with missing data have been omitted from the graphs in the main section of the brief. For the 'domain graph' at the start of this brief, we will produce an average value for a domain if a country is missing data for up to two indicators, but we will not calculate an average if more than two indicators are missing. It is envisaged that more data will become available for most indicators as the SDGs move forwards. In future, it may be possible to impute data for these gaps from other sources at the national level. For further discussion of how the data was compiled for the spotlight briefs, please see the technical note (<u>Technical-notes-to-accompany-the-AGEE-SpotlightBriefs.3.pdf</u>).¹

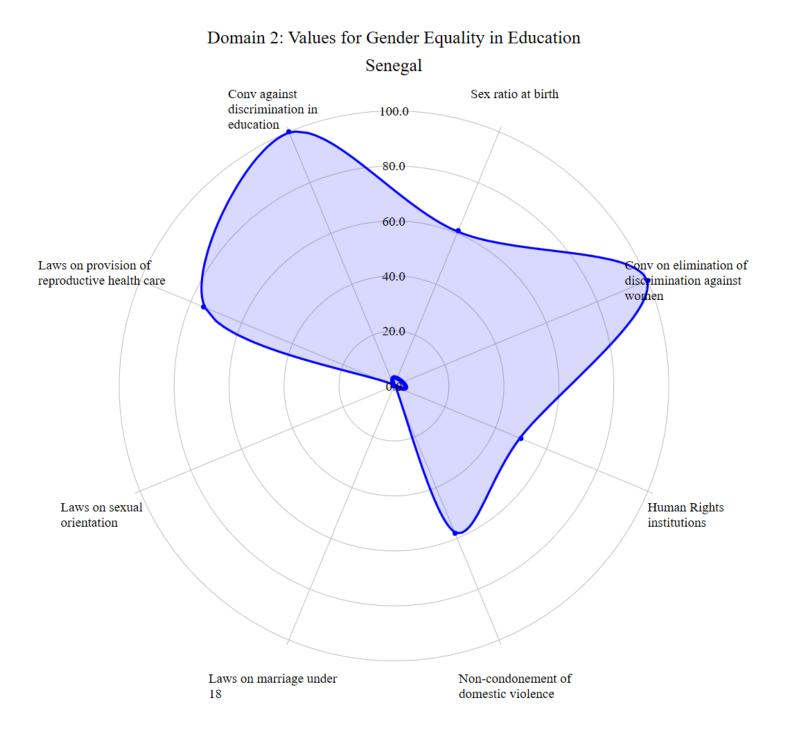
¹ This work was supported by the Global Partnership for Education Knowledge and Innovation Exchange, a joint endeavor with the International Development Research Centre, Canada and a UCL QR PSF (policy support funding) grant.



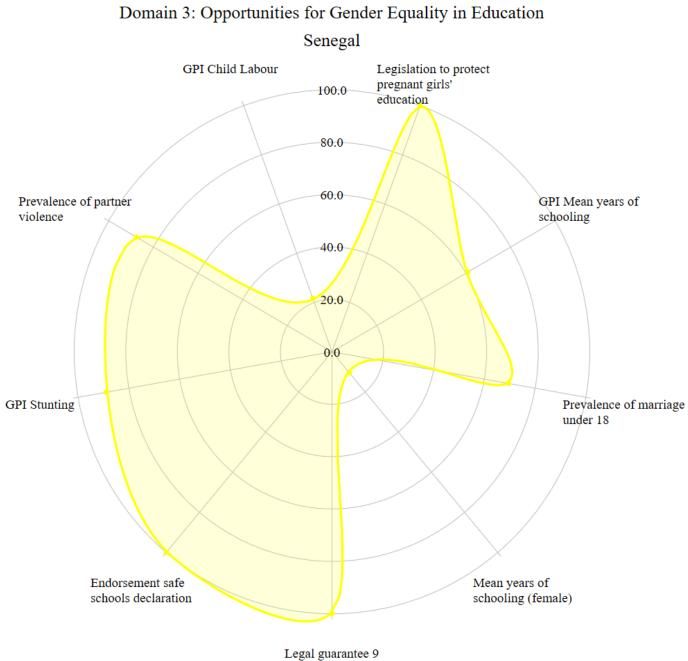


Gender balance of teachers, secondary



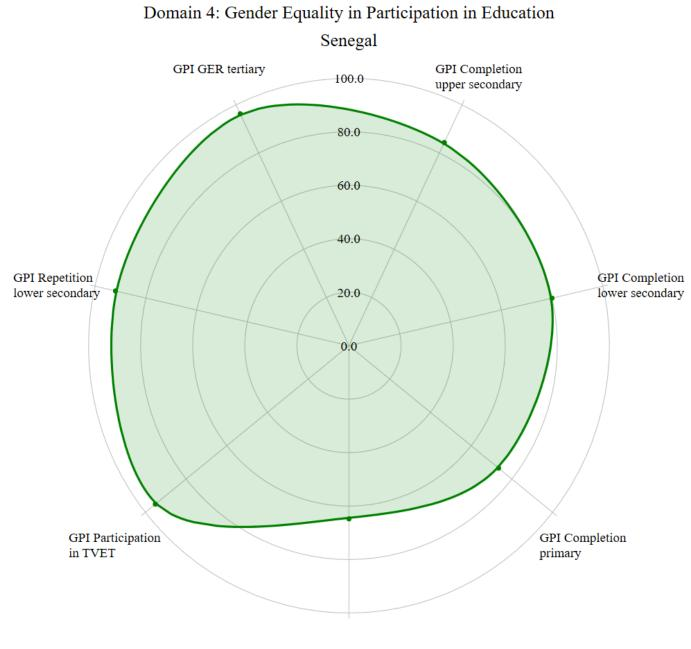






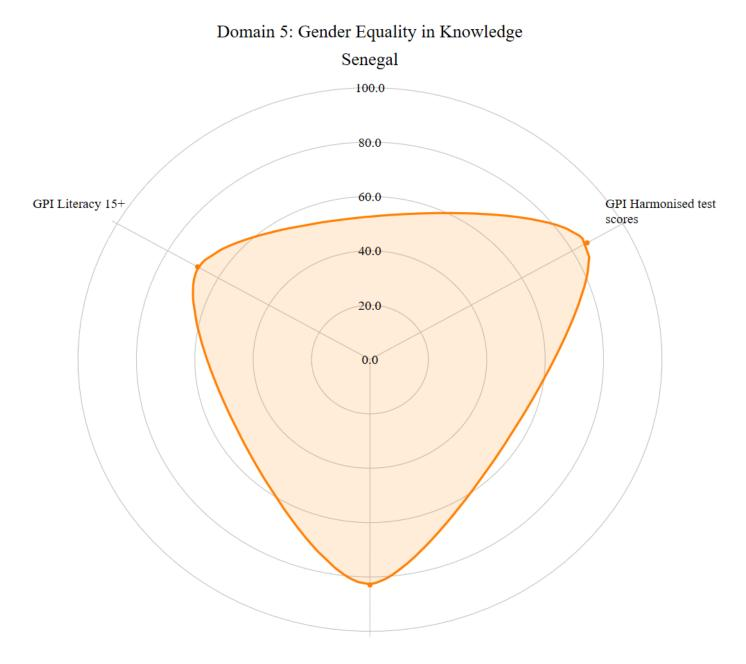
years schooling





GPI GER pre-primary





GPI Participation of youth and adults in formal education and



