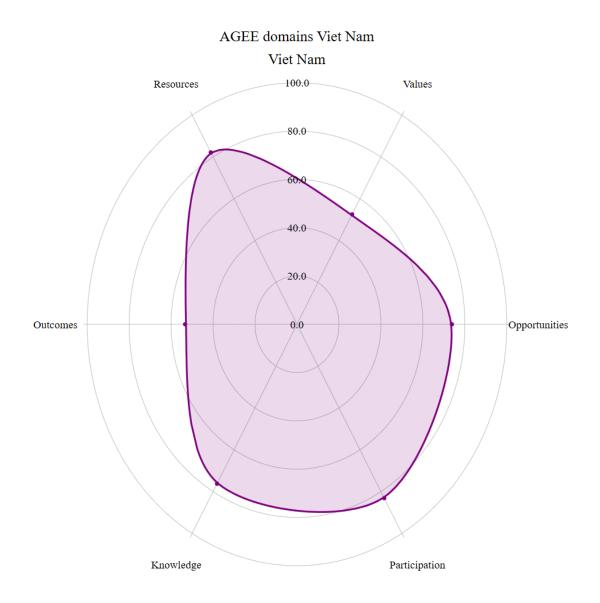


This dashboard is part of a series of cross-national visualisations that demonstrates how the AGEE Framework can be applied to explore gender equality in and through education using cross-national indicators collected in global data sets. The indicators were chosen based on specific criteria developed for the AGEE cross-national dashboard, which were agreed on through a participatory peer review process. However, they remain open to revision as more data becomes available. Please see the <u>Technical Note</u> on the 2025 dashboard page for more information on indicator criteria, the review process, and how the AGEE graphs were generated.





Appendix 1: AGEE domains indicators and specific values

	AGEE Domain: Resources	
Indicator	Name of indicator	Value
GenFin	Gender finance tracking	100,0
PrimSan	Single sex sanitation primary	93,9
LowSecSan	Single sex sanitation lower secondary	90,4
WomTeachPrim	Gender balance of teachers, primary	41,9
WomTeachSec	Gender balance of teachers, secondary	69,3
WomTeachTert	Gender balance of teachers, tertiary	97,5
Average Resources		82,2
	AGEE Domain: Values	
cade	Conv against discrimination in education	0,0
cedaw	Conv on elimination of discrimination against women	75,0
csr	Sex ratio at birth	36,2
domvcon	Non-condonement of domestic violence	43,1
hrpp	Human rights institutions	0,0
ibr	International bill of rights	100,0
leggen	Presence of legal frameworks on gender equality	70,0
marr18	Laws on marriage under 18	100,0
shrc	Laws on provision of reproductive health care	54,0
wvsq30	Views on women's access to higher education	49,0
Average Values		52,5
	AGEE Domain: Opportunities	•
ChildLab	GPI child labour	98,1
EdPreg	Legislation to protect pregnant girls' education	3,0
IntUse	GPI Internet use	89,0
MeanSch	GPI mean years of schooling (female)	90,1
Marr18Prev	Prevalence of marriage under 18	85,4
MeanSchGPI	GPI mean years of schooling	58,3
NineYrsEd	Legal guarantee 9 years schooling	50,0
SSD	Endorsement safe school declaration	100,0
StntGPI	GPI stunting	Nd*
VAWPrev	Proportion of women and girls not subjected to partner violence in last 12 months	90,5
Average Opportunities		73,8
	AGEE Domain: Participation	
GPI GER Ter	GPI GER tertiary	94,0
GPI GER PreP1	GPI GER pre-primary	95,2



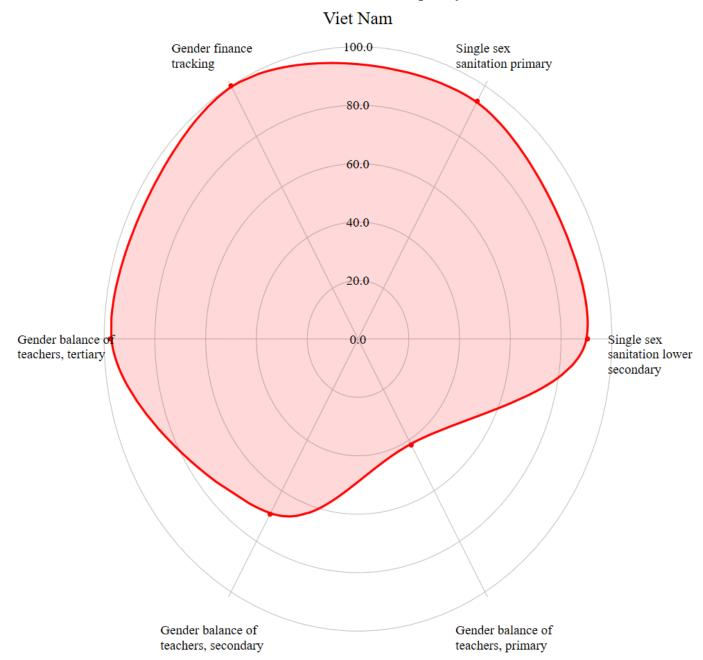
GPI Com USec1	GPI completion upper secondary	77,0
GPI Com Prim1	GPI completion primary	99,0
GPI Com LSec1	GPI completion lower secondary	87,4
BullSch2a	GPI experience of bullying	Nd*
GPI TVET1	GPI Participation in TVET (15-24)	50,5
GPI Grad Ter1	GPI tertiary graduation	61,9
Rep1	GPI repetition lower secondary	100,0
Average Participation		83,1
	AGEE Domain: Knowledge	
GPI Lit	GPI literacy 15+	Nd*
HTS	GPI harmonised test scores	86,8
WomTr	GPI participation rate of youth and adults in formal education and training	91,3
STEM	GPI STEM graduates	50,6
Average Knowledge		76,2
	AGEE Domain: Outcomes	
infdec	Proportion of women making informed decisions relating to sexual and reproductive health	Nd*
wminst	Proportion of parliamentary seats held by women	30,3
unpaidwk	GPI time spent on unpaid domestic and care work	Nd*
medinc	GPI employed in poverty	41,7
lfpr	GPI labour force participation rate	88,0
Average Outcomes		53,3

*'Nd' indicates no data is available for this indicator in the cross-national datasets used to compile the spotlight countries. This appendix shows the full list of AGEE indicators for each domain and therefore notes when no data is available; however the indicators with missing data have been omitted from the graphs in the main section of the brief. For the 'domain graph' at the start of this brief, we will produce an average value for a domain if a country is missing data for up to two indicators, but we will not calculate an average if more than two indicators are missing. It is envisaged that more data will become available for most indicators as the SDGs move forwards. In future, it may be possible to impute data for these gaps from other sources at the national level. For further discussion of how the data was compiled for the spotlight briefs, please see the technical note (<u>Technical-notes-to-accompany-the-AGEE-SpotlightBriefs.3.pdf</u>).¹

¹ This work was supported by the Global Partnership for Education Knowledge and Innovation Exchange, a joint endeavor with the International Development Research Centre, Canada and a UCL QR PSF (policy support funding) grant.

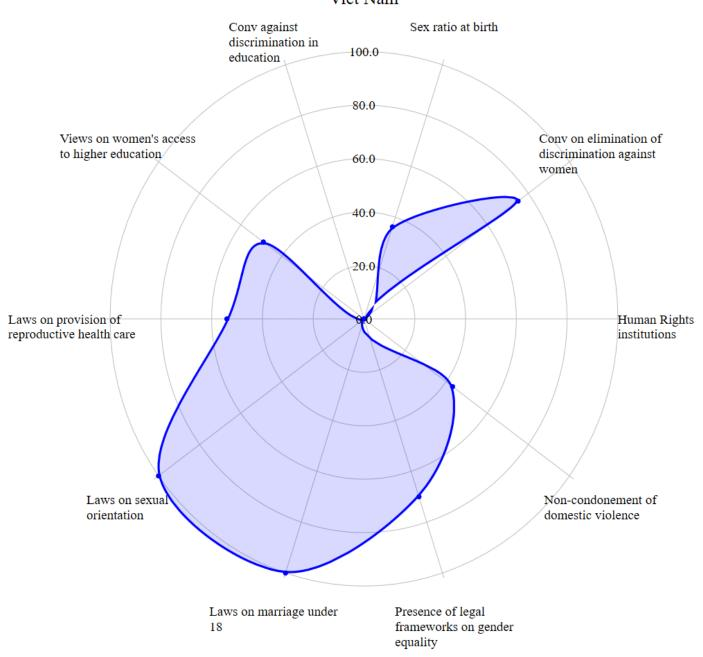


Domain 1: Resources for Gender Equality in Education



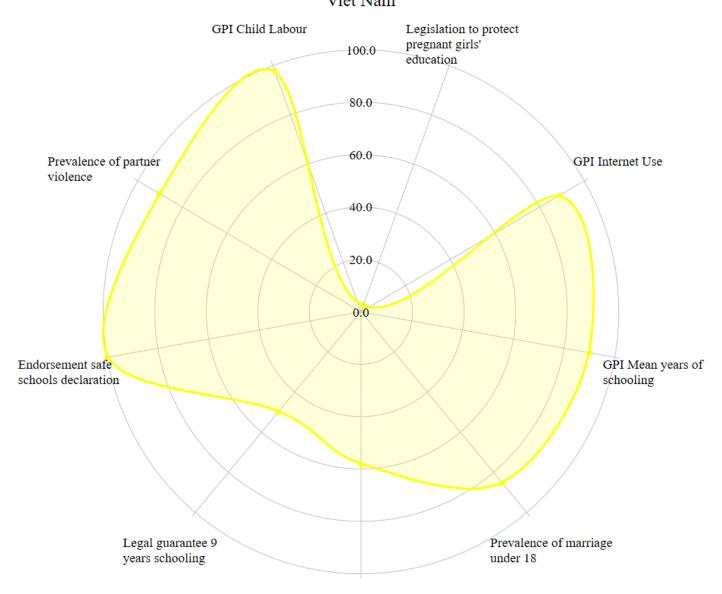


Domain 2: Values for Gender Equality in Education Viet Nam





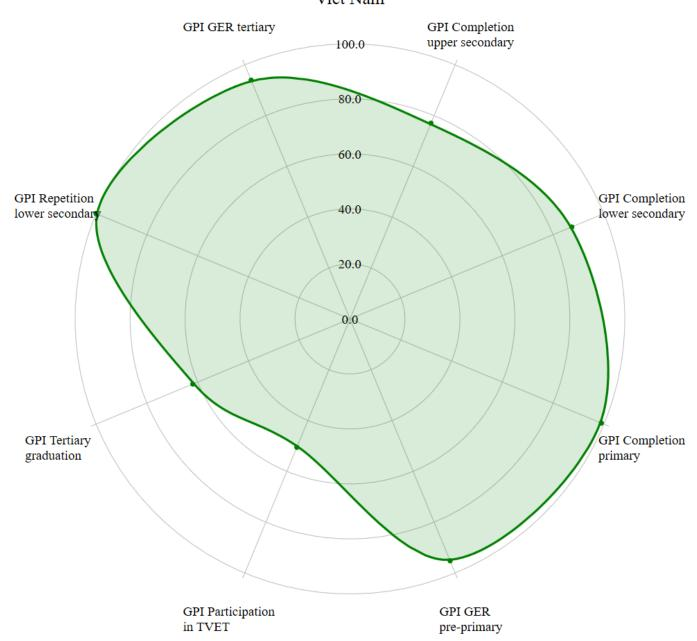
Domain 3: Opportunities for Gender Equality in Education Viet Nam



Mean years of schooling (female)



Domain 4: Gender Equality in Participation in Education
Viet Nam





Domain 5: Gender Equality in Knowledge

Viet Nam 100.0 80.0 60.0 GPI Participation of GPI Harmonised test youth and adults in scores formal education and training 40.0 20.0 0.0

GPI of STEM graduates



Domain 6: Outcomes of Gender Equality in Education

Viet Nam 100.0 80.0 60.0 GPI Employed in poverty GPI Labour force participation rate 40.0 20.0 0.0

Proportion of parliamentary seats held by women